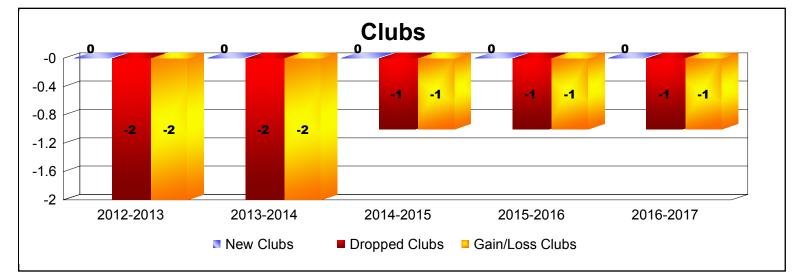
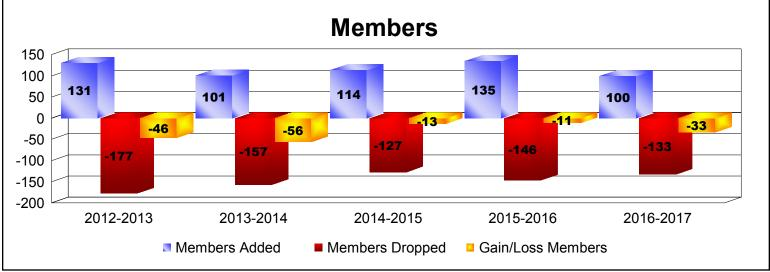
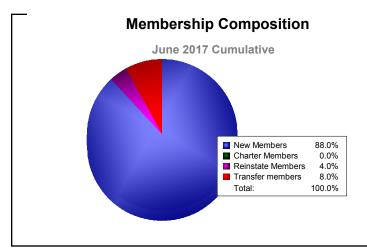
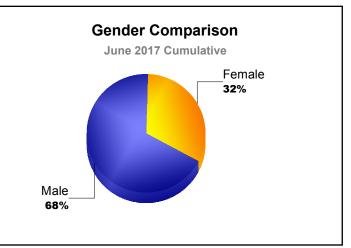
District 105 D ENGLAND

Year	New Clubs	Dropped Clubs	Gain/ Loss Clubs	New Members	Charter Members	Reinstate Members	Transfer Members	Total Member Added	Total Members Dropped	Gain/ Loss Members
2012-2013	0	-2	-2	109	0	3	19	131	-177	-46
2013-2014	0	-2	-2	88	0	6	7	101	-157	-56
2014-2015	0	-1	-1	95	1	6	12	114	-127	-13
2015-2016	0	-1	-1	120	1	4	10	135	-146	-11
2016-2017	0	-1	-1	88	0	4	8	100	-133	-33
Average	0	-1	-1	100	0	5	11	116	-148	-32

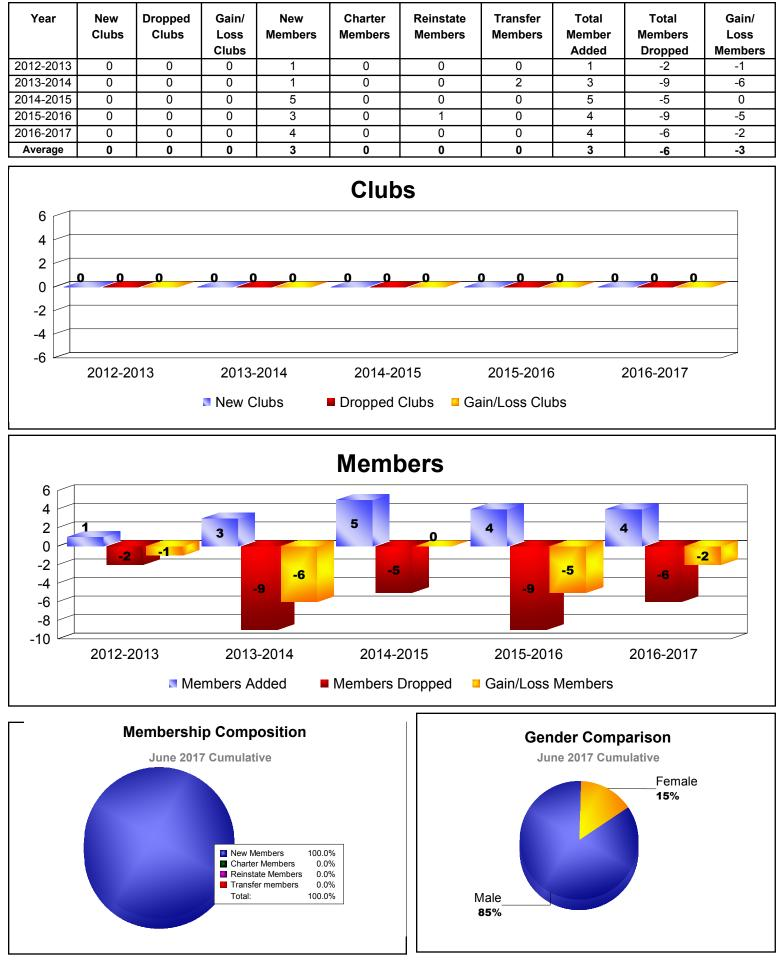








District 105 D CHANNEL ISLE



MBR0065